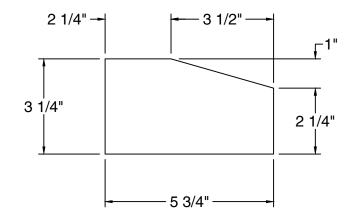
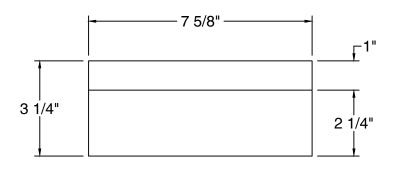
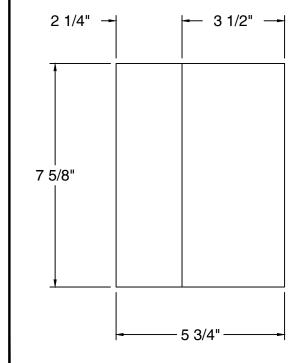
This drawing has been reviewed for dimensions, faces, and specifications and I agree to them.

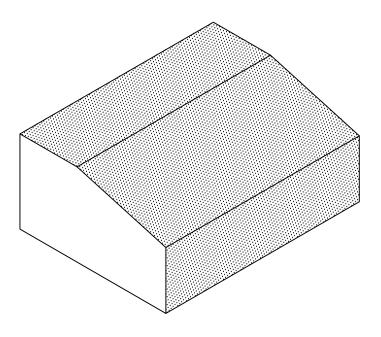
Signature Title Date Qty:

CATALOG SHAPE









INDICATES FINISHED FACES



DRAWING: SL1-7 5/8" SLOPED SILL UNIT

PROJECT:

PAGE: 1 of 1 DATE: 3 JAN 17

ARCHITECT:

CUSTOMER:

SALES REP:

SALES OFFICE:

PLANT:

BRICK NAME:

BRICK TYPE:

TEXTURE:

NUMBER OF

FINISHED FACES:

TEXTURE DIRECTION: PLANT OPTION

PLANT OPTION

SIZE:

BOND:

ASTM STANDARD:

C216, FBS, SW

COMPUTER FILE:

SL1-7.625

DRAWN BY:

KEVIN LINDSTROM

This document is the property of GLEN-GERY CORPORATION and may not be reproduced without written permission from the appropriate Glen-Gery Representative. The contents of this document are advisory only. Responsibility for accuracy and applicability lies entirely with the Project Designer and/or Owner.